

Table of Contents

EYES	FACE		LIPS	
Hot Candy Eyeshadow	All About BB	12	Glistening Gloss	22
Luminous Eyeshadow 2	Balm Voyage Anti-Shine Primer	13	Fashion Fixation Lipstick	23
Silky Matte Eyeshadow	Intensify Me Liquid Sealer	14	Kiss Me More Lip Cream	24
Swift Move Eyeshadow	Matte Bronzer	15	Luscious Lip Gloss	25
Big Mamma Mascara 5	Natural Perfection Foundation Stick	16	Never Fade	26
Curly Kiley Mascara 6	Pores Away	17	Red Carpet Ready Lipstick	27
Fat Daddy Mascara	Red Carpet Ready Blush	18		
Long Lisa Mascara 8	Red Carpet Ready Powder Foundation	19		
Thick Thelma Masara9	Red Carpet Ready Spot Concealer	20		
My Addiction Eye Primer 10	Touch Me Up	21		
Tint and Set				

EYES HOT CANDY EYESHADOW

17 variants | 2.5g / 0.08oz





DESCRIPTION

Illuminate and define your eyes with our deeply pigmented range of colors that will stay true in color throughout the day and into the night. These pressed pigments can be worn wet for a metallic glamorous flare or dry to allow the glimmering sparkles to truly pop.

DIRECTIONS

Apply with a brush, sponge, or fingers for a shimmer effect. If used wet, the finish will be more metallic.

ARTIST TIP

"Wearing it dry you get the sparkle. Wearing it wet you get the shine. Harmony and Morocco are fan favorites for a smokey eye with a pop of shine."

HC33 FAUX LEATHER

HC34

SILHOUETTE

WHAT MAKES IT HOT?

This is a shimmer eyeshadow that can be used dry for a shimmer effect or wet for a "foil" effect.

LUMINOUS EYESHADO\







DESCRIPTION

Soft as silk eve shadow due to its infused Jojoba Oil that seamlessly melts onto the lid. These highly pigmented colors will give your eyes a brilliant, almost metallic, glow that will surely steal the show wherever you go. Filled in a sleek magnetized pan so that as an artist, you can customize your palettes as you choose.

DIRECTIONS

Apply this product with a brush for a beautiful sheen of color. Highly pigmented and easily blendable, the Luminous Eyehadow is a perfect addition to any day or night look.

ARTIST TIP

"For maximum shine pair this with My Addiction Eye Primer. It really enhances the shine of the metallic look of the eyeshadow."

LE131

WHAT MAKES IT HOT?

This eyeshadow is neither a matte or a shimmer — it is metallic.

SILKY MATTE EYESHADOW

17 variants | 2.1g / 0.1oz





DESCRIPTION

A Jojoba Oil infused, highly pigmented, and silky texture that applies smoothly and blends effortlessly onto the skin. The vast assortment of colors will fit any occasion in life. Filled in a sleek magnetized pan so that as an artist, you can customize your palettes as you choose.

DIRECTIONS

Apply with an eyeshadow brush. Silky Matte Eyeshadow can only be used dry.

ARTIST TIP

"My Addiction Eye Primer is a product I have to use on our Silky Matte Eyeshadows because it makes the color pop even more than they already do!"

WHAT MAKES IT HOT?

This is a matte eyeshadow.

EYES SWIFT MOVE EYESHADOW

13 variants | .64g / 0.02oz





DESCRIPTION

The most portable and convenient eyeshadow pen that delivers deeply pigmented shades of color that will blend effortlessly into the skin. This longwearing formula will define and contour dramatic or natural looking eyes through the sponge tip applicator with just one easy swipe.

DIRECTIONS

Remove twist-top and swipe or pat across eyelids for easy on-the-go makeup application.

EYES BIG MAMMA MASCARA

1 variant | 6.4g / 0.22oz





DESCRIPTION

High definition mascara enriched with 20% fiber that will create volume. Our densely pigmented formula will adhere to your natural lashes, resulting in the ultimate dramatic and sultry look for your eyes.

Waterproof Fiber Mascara.

DIRECTIONS

By starting at the base of your lashes, work your way to the tips with a side-to-side motion. Repeat this step if more coverage is desired.

WHAT MAKES IT HOT?

This mascara is a fiber mascara.

EYES CURLY KILEY MASCARA

1 variant | 6.4g / 0.22oz





DESCRIPTION

Strengthen and hold your curl longer so your lashes don't fall flat with the Curly Kiley Mascara.

Waterproof Curling Mascara.

DIRECTIONS

By starting at the base of your lashes, work your way to the tips with a side-to-side motion. Repeat this step if more coverage is desired.

WHAT MAKES IT HOT?

This mascara holds the curl in lashes.

EYES FAT DADDY MASCARA

1 variant | 6.8g / 0.24oz





DESCRIPTION

High definition mascara that will separate, define, and create volume while promoting eyelash growth.

Waterproof Volumizing Mascara.

DIRECTIONS

By starting at the base of your lashes, work your way to the tips with a side-to-side motion. Repeat this step if more coverage is desired.

WHAT MAKES IT HOT?

This mascara helps the growth of lashes that have fallen out.

EYES LONG LISA MASCARA

3 variants | 7.19g / 0.25oz









DESCRIPTION

Lengthen your lashes and let them reach the sky with our unique formula.

Waterproof Lengthening Mascara.

DIRECTIONS

By starting at the base of your lashes, work your way to the tips with a side-to-side motion. Repeat this step if more coverage is desired.

ARTIST TIP

"Twinkle Blue and Enchanted Green are two amazing colors that should be in every artists kit. I like adding Twinkle Blue to the bottom of lashes for the fact that it is a blue base. Adding a blue mascara to bottom lashes brightens up your eye area, which is good if you have dark undercircles".

WHAT MAKES IT HOT?

This mascara will lengthen lashes.

EYES THICK THELMA MASCARA

3 variants | 6.4g / 0.22oz









DESCRIPTION

High definition mascara that will separate and create volume while thickening your lashes to its fullest potential.

Thickening Mascara.

DIRECTIONS

By starting at the base of your lashes, work your way to the tips with a side-to-side motion. Repeat this step if more coverage is desired.

ARTIST TIP

"Forest Brown is perfect for anyone who has really light skin or lashes. Putting black on light lashes can look too dramatic".

WHAT MAKES IT HOT?

This mascara will thicken lashes. This is the only mascara that is not waterproof.

EYES MY ADDICTION EYE PRIMER

12g / 0.42oz



DESCRIPTION

An ultra-sheer and lightweight formula specifically designed to smooth the delicate surface of your eyelids. It also keeps your eye makeup on all day without any creasing or color transferring.

DIRECTIONS

Using your fingertips, apply a small amount over your lids before application of an eyeshadow.

ARTIST TIP

"It really is addictive. I cannot live without it now that I started using it. I like to put a small amount on my fingers and dab it all over the lids. Using eye primer keeps eyeshadows on longer and really intensifies the color applied over it".

EYES TINT AND SET

4 variants | 9g / 0.31oz







DESCRIPTION

Unique gel formula that will naturally groom your brows in place. This product will give you ultimate precision to sculpt without leaving a sticky or stiff residue.

DIRECTIONS

After filling in your eyebrows, remove the brush from tube and wipe off any excess product. Lightly apply to brows in sweeping motions.

ARTIST TIP

"When using this product remove excess from the brush. There is a lot of product on the brush and it is really pigmented so doing this allows you to build the 'tint' and set brows perfectly".

WHAT MAKES IT HOT?

Unlike most brow gels, this formula has a low level of light reflectors in it — making it seem natural even in HD lighting.

FACE LABOUT BB

10 variants | 1ml / 0.03oz





DESCRIPTION

This conveniently portable beauty balm concealer moisturizes, softens, and illuminates around the eyes. Doubles for correcting blemishes and imperfections.

DIRECTIONS

Twist the knob at the base of the pen to allow a small amount of product to come to the surface. Then apply on to any blemishes or dark spots and blend with fingertips, a sponge, or a brush.

FACE

BALM VOYAGE ANTI-SHINE PRIMER

4.9g / 0.17oz



DESCRIPTION

A transparent and weightless cream to be used under or over makeup. Eliminates shine and controls oil secretion throughout the day with a beautiful matte finish.

DIRECTIONS

Apply to moisturized skin with a sponge for smooth application before foundation or by itself.

ARTIST TIP

"Perfect for oily skin. Not only is it an amazing base but the mattifiers in it really help to reduce the production of oil for those with oily skin".

WHAT MAKES IT HOT?

This is perfect for those with oily skin.

FACE INTENSIFY ME LIQUID SEALER

1 variant | 4.8g / 0.17oz



DESCRIPTION

Transform all of your non-matte cosmetics into long-wearing and waterproof formulas by applying the Intensify Me Liquid Sealer over applied products.

DIRECTIONS

Apply a thin layer over any powder or dried cream to make it long-lasting and waterproof.

FACE MATTE BRONZER

4 variants | 10.5g / 0.37oz







DESCRIPTION

Give your skin a healthy glow by contouring and defining with Hot Makeup Professional's Matte Bronzer. A natural sunkissed look that will blend naturally and effortlessly onto the skin.

DIRECTIONS


Apply to the contours of the face with a brush. The temples, sides of the nose, under the chin, and on the cheeks are the most desirable place to apply a matte bronzer.

FACE

NATURAL PERFECTION FOUNDATION STICK

10 variants | 15g / 0.53oz





DESCRIPTION

An innovative and lightweight foundation stick formulated for full coverage, effortless blending, and high pigmentation. The core is infused with an antishine control powder that instantly dissolves excess oil so you feel fresh throughout the day.

DIRECTIONS

Lightly apply on the face using your fingertips, a sponge, or brush then blend onto the skin. Apply loose or pressed powder to set.

FACE PORES AWAY

12g / 0.42oz



DESCRIPTION

Pores Away vanishing cream will diminish the appearance of pores. Smoothens complexion for effortless makeup application that will stay flawless throughout the day. Oil-free formula will not clog pores, while Vitamin E derivatives will keep you feeling hydrated. Good for all skin types.

DIRECTIONS

Apply to moisturized skin with a sponge for smooth application before foundation or by itself.

ARTIST TIP

"I use this all over my face but focus on my nose. If you are not wearing makeup this mattifies your skin and minimizes you pores — which is why I love it. This is the perfect base to allow liquid foundation to just glide over the skin and stay on".

FACE RED CARPET READY BLUSH

9 variants | 5g / 0.17oz





DESCRIPTION

Finely milled, highly pigmented, silky textured blush that adds the perfect touch of color for any occasion.

DIRECTIONS

Apply with a brush on the apples and high points of the cheeks.

ARTIST TIP

"These blushes are extremely pigmented, so make sure when applying blush to your brush, to tap the brush to remove excess color. I always prefer to use brushes that are cut at an angle for easier application".

WHAT MAKES IT HOT?

This is highly pigmented powder so a little goes a long way.

FACE

RED CARPET READY POWDER FOUNDATION

9 variants | 7.1g / 0.24oz





RCF01

RCF05

RCF10



RCF15

RCF20

RCF25



RCF30



RCF35



RCF40

DESCRIPTION

Diminish imperfections with our pressed powder foundation that will create the perfect complexion. Infused with 100% Argan Oil to balance, hydrate, and nourish the skin. This formula will mattify skin and absorb oil while keeping it calm and free of irritation. Comes with a disposable application sponge.

DIRECTIONS

Apply with a sponge or brush. Gently apply from the center of the face working outwards.

ARTIST TIP

"The Argan Oil infused into this powder really aids in locking in moisture. I love using the RCR powder foundation to set my liquid foundation. The effect is a soft matte finish that never looks dry".


WHAT MAKES IT HOT?

This formula helps lock in moisture with the aid of the Argan Oil in it — really great for those with dry skin.

FACE RED CARPET READY SPOT CONCEALER

10 variants | 13g / 0.45oz





DESCRIPTION

Awaterproof, matte, and full coverage concealer that will camouflage even the most difficult skin imperfections and uneven pigmentation.

DIRECTIONS

Apply onto any blemishes and dark spots. Blend with fingertips, sponge, or a brush.

ARTIST TIP

"I love this product! It is perfect for any client that has lines or dark circles. Once you set it with powder, it does not move or crease at all!".


WHAT MAKES IT HOT?

This concealer is waterproof and long-lasting. The first six shades are yellow toned and the last four are pink toned.

FACE TOUCH ME UP

9 variants | 7g / 0.24oz





DESCRIPTION

A specifically formulated blend Kaolin* and Mica, perfect for filling lines and disguising pores. Prevents shine without drying your skin and clogging your pores. Comes with a disposable application sponge.

*Kaolin: clay used in cosmetics to help absorb oil.

DIRECTIONS

Apply with a sponge or brush for a quick touch up to remove shine from your face — or for a minimal tint of color and coverage.

ARTIST TIP

"I love using this product to set my concealer with. The finely milled Mica and Kaolin makes this product just glide effortlessly over the skin".

WHAT MAKES IT HOT?

This is a shimmer eyeshadow that can be used dry for the shimmer or wet for a "foil" effect.

LIPS GLISTENING GLOSS

8 variants | 5.5g / 0.19oz





DESCRIPTION

This ultra-glide formula will give your lips an intense long-lasting shine.

DIRECTIONS

Apply with gloss applicator or lip brush onto lips.

ARTIST TIP

"I love that this formula is creamy and not sticky. For editorial shoots, I like using the color Inspire on the lips of my models for that chic glossy effect".

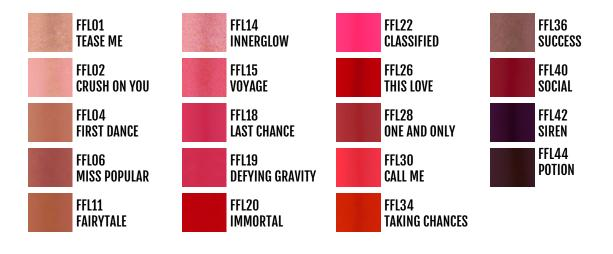
WHAT MAKES IT HOT?

This is a high shine semi-pigmented gloss. It gives more of a "glass effect" on lips.

FASHION FIXATION LIPSTICK

19 variants | 2g / 0.07oz





DESCRIPTION

These richly pigmented colors will glide over your lips effortlessly without feeling sticky or dry. Our ultra-creamy formula will keep lips hydrated by locking in moisture.

DIRECTIONS

Use alone or over a lip pencil. Apply with a lip brush for a flawless application.

ARTIST TIP

"The pigment on this is lovely and it is very hydrating. Fairytale seems to be a favorite among my clients in Beverly Hills. I like applying it with a lip brush then lightly dabbing it with my fingers to blend it in".

WHAT MAKES IT HOT?

This formula is hydrating and locks in moisture.

LIPS KISS ME MORE LIP CREAM

13 variants | 2.2g / 0.07toz





DESCRIPTION

The name says it all. Kiss Me More Lip Cream is a longwearing liquid-to-matte lip cream that will glide on smoothly and dries to a matte finish — making your lips extra kissable.

DIRECTIONS

Apply with a gloss applicator or lip brush. This will dry to matte finish.

ARTIST TIP

"It is really important to remember that you have to allow the product dry fully on the lips before touching your lips together. Doing so will keep the product on longer and will have a more consistent color pay off. Also, remember that matte lip creams or sticks tend to dry out the lips, so make sure you are drinking enough water to keep your lips fully moisturized. Matte formulas don't look as nice on dehydrated lips".

WHAT MAKES IT HOT?

This is a longwearing liquid-to-matte formula.

LUSCIOUS LIP GLOSS

9 variants | 2g / 0.07oz





DESCRIPTION

Lip gloss offered in rich shades with intense shine that will not become sticky or tacky. A must have for every beauty addict. The easy-to-blend formula allows you to customize your own colors — leaving endless possibilities.

DIRECTIONS

Apply with a gloss applicator or lip brush.

ARTIST TIP

"Ceremony has to be one of my favorite colors ever. Perfect color for a nude lip. This formula is really creamy. Make sure to use a lip liner before application. Doing so will help the gloss stay on longer".

WHAT MAKES IT HOT?

This is a fully pigmented liquid lipstick that does not dry to a matte.

1 variant | 2.4g / 0.06oz





DESCRIPTION

A lightly pigmented nude lip base that will smoothen, prepare, and correct Use alone or over a lip pencil. Apply with a lip brush to create a flawless the lips before applying lip color for a long wear hold. Can be worn alone if base for lipstick application. desired.

DIRECTIONS

RED CARPET READY LIPSTICK

19 variants | 3g / 0.08oz





DESCRIPTION

Ultra glamorous and rich long-lasting pigments. These smooth formulas and silky colors will unify any look and stay true to color throughout the duration of your wear.

DIRECTIONS

Use alone or over a lip pencil. Apply with a lip brush for a flawless application.

ARTIST TIP

"These colors pack a punch. They are also quite blendable. Experiment with colors by mixing them and creating your own custom colors".

WHAT MAKES IT HOT?

This formula is longwearing.